neiowastem.com





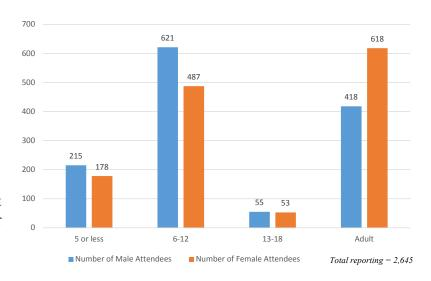






The Cedar Valley Family STEM Festival is a community-wide partnership led by the Northeast Region of the Iowa Governor's STEM Advisory Council at the University of Northern Iowa, Waterloo Community Schools, Cedar Falls Community School District, Cedar Valley Catholic Schools, AEA 267, Black Hawk County Extension and Outreach, Greater Cedar Valley Alliance & Chamber, Hawkeye Community College, University of Northern Iowa STEM, John Deere, Grout Museum District and Volunteer Center of the Cedar Valley. The fourth annual event was held on Thursday, November 10, at the Five Sullivan Brothers Convention Center in Waterloo. The free event attracted 2,779 people. Attendees encountered 74 hands-on exhibits and 3 specialty shows throughout the evening.

Number of Female and Male Attendees by Age Group



Attendee Breakdown by Age Group

Age: 6-12 41.7% Age: 13-18 4.1% Age: 5 or less 14.8%

 $Total\ Reporting = 2,658$

Communities Attending

Atkins	Hudson
Brandon	Independence
Cedar Falls	Janesville
Cedar Rapids	Jesup
Chicago, IL	Macomb, IL
Clarinda	New Hampton
Denver	New Hartford
Dike	Raymond
Dunkerton	Reinbeck
Evansdale	Traer
Fairbank	Waterloo
Gilbertville	Waverly

neiowastem.com











Schools Represented in the Attendance

A to Z Learning Center Becker Elementary School Blessed Beginnings Preschool Blessed Maria Assunta Middle School Blessed Sacrament School Bunger Middle School Carver Academy Elementary School Casa Montessori School Cedar Falls High School Cedar Heights Elementary School Central Middle School Community United Child Care Center Cunningham Elementary School Denver Elementary School Dike-New Hartford CSD Don Bosco High School **Dunkerton Elementary School** East Buchanan Community School District East High School Elk Run Heights Preschool

Emmanuel Lutheran Preschool

EXPO Alternative Learning Center

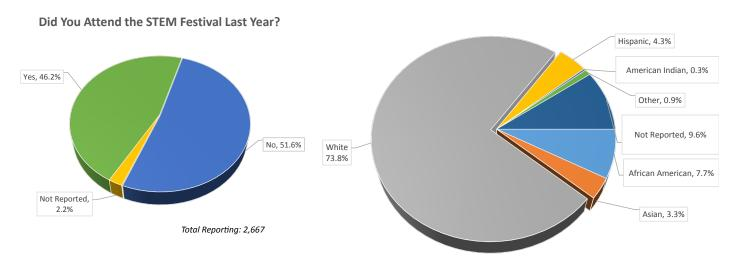
Farmstead Preschool Grin and Grow Daycare Hansen Elementary School Holmes Junior High School Home School Hoover Middle School **Hudson Community School District** Hudson High School Immanuel Lutheran Preschool **Independence Community School District** Irving Elementary School Janesville Community School District Jesup Community School District Kingsley Elementary School Kittrell Elementary School Lakeview Elementary School Lincoln Elementary School - Cedar Falls Lincoln Elementary School - Waterloo Lou Henry Elementary School Lowell Elementary School Margaretta Carey Elementary School New Hampton Middle School

North Cedar Elementary School Orange Elementary School Orchard Hill Preschool Orchard Hill Elementary School Peet Junior High School Poyner Elementary School Southdale Elementary School St. Edward School St. Johns Preschool St. Patrick School St. Paul's Elementary School UNI Child Development Center Valley Lutheran School Wapsie Valley Community School District Waterloo Christian School Waverly-Shell Rock Middle School

New Hampton Community School District

Attendee Breakdown by Ethnicity

West High School



neiowastem.com











Thank You to our Exhibitors!!!!

- Black Hawk County 4-H Program
- Black Hawk County Extension
- Black Hawk County Extension / UNI-CEEE Ameri-Corps VISTA
- Black Hawk County Master Gardeners
- Black Hawk Soil and Water Conservation District
- Blessed Maria Middle School -CVCS
- Blessed Sacrament School -CVCS
- Bunger Middle School
- Cedar Falls FTC Robotics
- Cedar Falls High School FIRST Robotics Competition Team
- Cedar Falls High School Rocket Club
- Lincoln Elementary School Cedar Falls
- Southdale Elementary School
- Orchard Hill Elementary chool
- Cedar Falls/Waterloo Libraries and the Cedar Valley Makers
- Cedar Valley Sertoma
- Cedar Valley Society of Women Engineers [CV SWE] and John Deere Women in Operations [JD WiO]
- Denver Cybots
- Denver Elementary School
- Doerfer Companies
- Elk Run Early Childhood Center
- Girl Scouts Of Eastern Iowa and Western Illinois
- Green Iowa AmeriCorps
- Grout Museum District
- Hansen Elementary School
- Hoover Middle School
- Iowa Agriculture Literacy Foundation
- Iowa Public Television
- Iowa Speedway
- Iowa State Alumni Association of Black Hawk County
- Iowa State University Extension and Outreach Black Hawk County FoodCorps
- Irving Elementary School
- John Deere Tractor & Engine Museum

- John Deere Waterloo Operations
- John Deere WomenREACH
- Kingsley Elementary School
- Lincoln Elementary School
- Lou Henry Elementary School
- Metro Home Educators
- Monsanto
- National Advanced Driving Simulator
- North Cedar Elementary School
- Orange Elementary School
- Poyner Elementary School
- Sacred Heart School -CVCS
- Saint Edward School- CVCS
- SaYes2Technology
- Southdale Elementary School
- StruXture Architects
- The Iowa Children's Museum
- UNI Classic Upward Bound/Educational Talent Search Robotics Team 5445
- University Book & Supply
- University of Iowa Health Care STEM Education
- University of Iowa Department of Chemistry
- University of Northern Iowa Science Education
- University of Northern Iowa STEM
- University of Wisconsin-Platteville College of Engineering, Mathematics and Science
- Upper Iowa University Environmental Issues Instruction
- Viking Pump
- Wartburg College
- Waste Trac Education Team / Black Hawk County Solid Waste Management Commission
- Waterloo Black Hawks Hockey
- Waterloo Fire Rescue
- Waterloo FIRST TEAM
- Waterloo Police Department
- Waterloo SME 186
- West High School

neiowastem.com











City	Number Attending	%
Atkins	1	0.04%
Brandon	1	0.04%
Cedar Falls	945	34.01%
Cedar Rapids	1	0.04%
Chicago, IL	1	0.04%
Clarinda	1	0.04%
Denver	29	1.04%
Dike	13	0.47%
Dunkerton	10	0.36%
Evansdale	237	8.53%
Fairbank	2	0.07%
Gilbertville	4	0.14%
Hudson	25	0.90%
Independence	4	0.14%
Janesville	7	0.25%
Jesup	7	0.25%
Macomb, IL	2	0.07%
New Hampton	9	0.32%
New Hartford	1	0.04%
Not Reported	126	4.53%
Raymond	13	0.47%
Reinbeck	1	0.04%
Traer	4	0.14%
Waterloo	1311	47.18%
Waverly	24	0.86%
	2779	100.00%

neiowastem.com



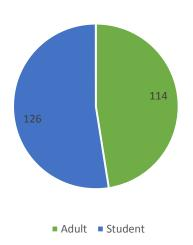








The Evaluation is being completed by:



How would you rate the festival? (1-Poor and 10-Outstanding)	Evaluation completed By:	
	Adult	Student
10	69	87
9	17	13
8	21	15
7	4	5
6	2	2
5	1	2
4	0	0
3	0	2
2	0	0
1	0	0
Total Number of Evaluations	114	126

	Evaluation cor	npleted by:
As a result of the festival I have a better awareness and interest in STEM? (1-Strongly Disagree and 10-Strongly agree)	Adult	Student
10	60	72
9	17	14
8	17	19
7	5	7
6	9	3
_		

Average overall score

Total Number of Evaluations

Average overall score 8.8 8.8

0

1

114

0

3

124

